3D Human Head Geometry Estimation from a Speech Supplemental Images




Figure 1: The closed test results.

left: ground truth right: estimated 3D geometry




Figure 2: the open test results.

left: ground truth right: estimated 3D geometry from same individuals' Japanese vowel "a" recorded at different timing to the closed test.




Figure 3: the open test results (not included same person in training data completely)

left: ground truth right: estimated 3D geometry